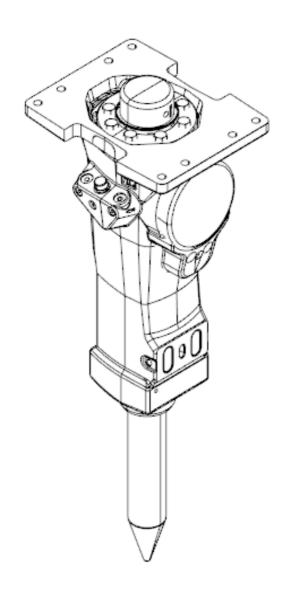


Spare parts list Hydraulic breakers

SB 452 s/n BES043603 -





General information

This spare parts list applies to the following:

Part number	Description
8460030070	SB 452

Use only authorized parts. Any damage or malfunction caused by the use of unauthorized parts is not covered by Warranty or Product Liability. Any unauthorized use or copying of the contents or any part thereof is prohibited. This applies in particular to trademarks, model denominations, part numbers, and drawings.

Instructions for use

This spare parts list contains no safety regulations and is merely intended to assist in the ordering of spare parts.

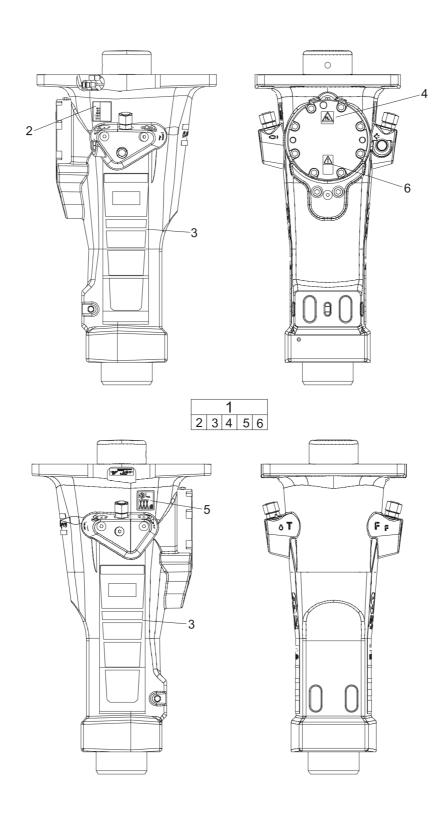
For information about operating, servicing, or repairing, the relevant Safety and operating instructions must be consulted at all costs.

Please observe the safety instructions listed in the relevant Safety and operating instructions!

Service, repair, and wear part kits

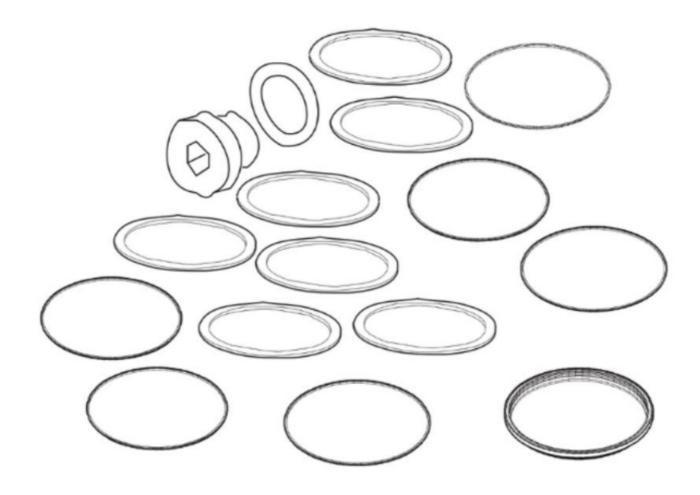
Label kit	. 1
Seal kit	. 3
Lower hammer part kit	5
Accumulator repair kit	. 7
Mechanical	
Hydraulic breaker	. 9
HATCON (Horizontal)	12
Tightening torque	15
Dimensions (mm)	17
Options/accessories	
Retrofit	18
Working tools ClassicLine	21
Working tools ProLine	23
Optional equipment	. 25
Hydraulic hoses	27
Optional parts - Bushing oversize, complete	29
Optional parts - Restrictor, complete	31
Annex	
Environmental Product Compliance - REACH Declaration	. 33

Service, repair, and wear part kits Label kit



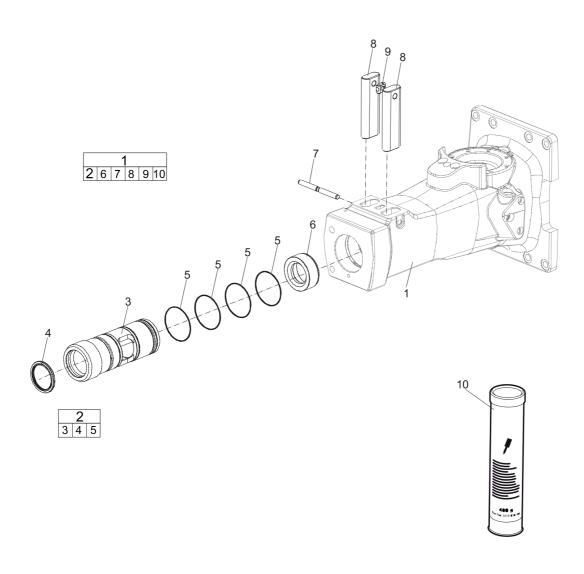
Item	Part No.	Name	Qty	L
1	3315312791	Label kit	1	
2		AEM sign	1	
3		Product label "SB 452"	2	
4		Safety label	1	
5		Sound power label	1	
6		Safety label	1	

Service, repair, and wear part kits Seal kit



Item	Part No.	Name	Qty	L
1	3315312790	Seal kit	1	
5	0663714700	O-RING	4	
21	3115329002	SEAL RING	1	
22	0663212000	O-RING	1	
25	0663211400	O-RING	1	
28,38	0663212141	O-RING	1	
29,37	0663210421	O-RING	1	
30	0661200401	BACK-UP RING	1	
32	0664000004	SEAL RING	2	
34	0663210217	O-RING	2	
42	3315336700	PLUG	1	
44	0663211491	O-ring, 47.29 x 2.62 mm Polyuretan, 1.86 x 0.10 in.	1	
45	0663990026	Seal ring, 51.3 x 54.3 x 3 mm, 2.02 x 2.14 x 0.12 in.	2	
47	0665090014	SEAL RING	4	
48	0665909964	Wiper	1	
49	0665070147	Piston rod seal	1	
51	0663990032	Seal ring	9	
53	0665070148	Piston rod seal	1	
54	0663210417	O-ring, 145.72 x 2.62 mm , 5.7 x 0.10 in. (70 shore)	1	
58	3315280800	VALVE RUBBER	1	

Service, repair, and wear part kits Lower hammer part kit



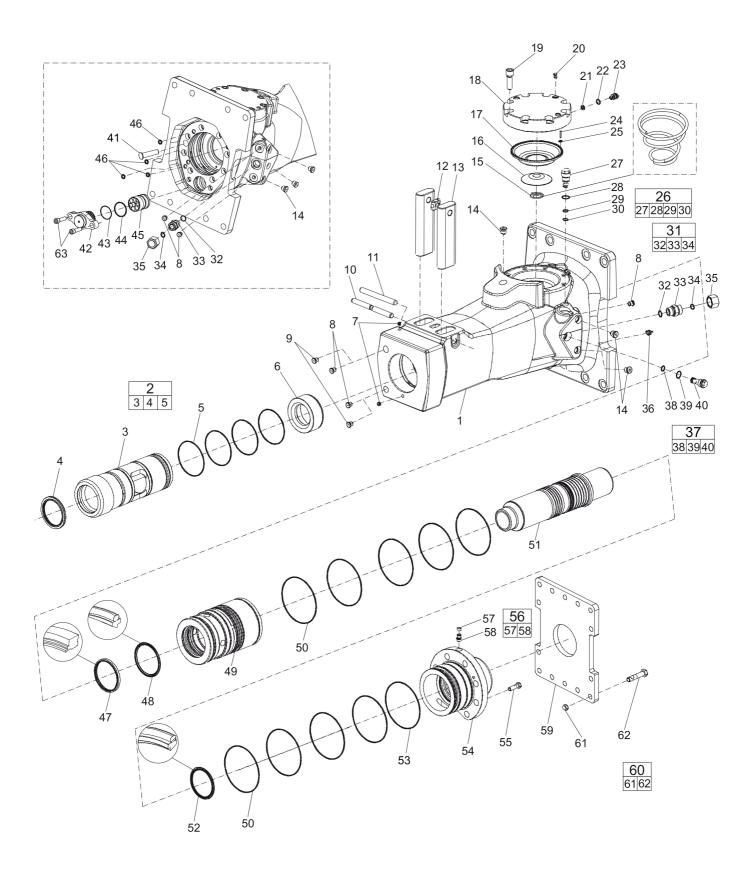
Item	Part No.	Name	Qty	L
1	3315312490	Lower hammer part kit	1	
2	3315312480	Bushing standard, complete	1	
3		Bushing	1	
4	3315353600	Scraper ring	1	
5	0663714700	O-RING	4	
6	3315312300	Stop ring	1	
7	3315155800	Lock pin	1	
8	3315155700	Tool retainer	2	
9	3315141900	LOCK BUFFER	1	
10		Chisel paste cartridge, 400 g (0.88 lb)	1	

Service, repair, and wear part kits Accumulator repair kit

NO EXPLODED VIEW
AVAILABLE
FOR THIS BOM

Item	Part No.	Name	Qty	L
1	3315303190	Accumulator repair kit	1	
-	3315303500	COIL SPRING	1	
-	3315303201	Diaphragm support	1	
-	3315416300	Diaphragm	1	
-	0211196544	Hexagon socket screw M16 x 50 mm Screw with extra high fatigue strength.	8	
-	0686371805	PLUG	1	
-	3115329002	SEAL RING	1	
-	0663212000	O-RING	1	
-	3315366000	VALVE	1	
-	0101414000	PIN	1	
-	0663211400	O-RING	1	

Mechanical Hydraulic breaker



Item	Part No.	Name	Qty	L
1	-	Breaker body	1	
2	3315312480	Bushing standard, complete	1	Α
3	-	Bushing, Ø129 mm, Ø5.08 in.	1	
4	3315353600	Scraper ring	1	
5	0663714700	O-RING	4	
6	3315312300	Stop ring	1	
7	0686100009	Plug, Ø10 mm, Ø0.39 in.	2	
8	0686644207	PLUG	5	В
9	3315395200	Water Nossle	2	
10	3315155800	Lock pin	1	
11	0108169129	Spring pin, option, 16 x 180 mm, 0.63 x 7.09 in.	1	
12	3315141900	LOCK BUFFER	1	
13	3315155700	Tool retainer	2	
14	0686371801	PLUG	6	С
15	3315303500	COIL SPRING	1	
16	3315303201	Diaphragm support	1	
17	3315416300	Diaphragm	1	
18	3315303100	Diaphragm cover	1	
19	0211196544	Hexagon socket screw M16 x 50 mm Screw with extra high fatigue strength.	8	D
20	0686371805	PLUG	1	Е
21	3115329002	SEAL RING	1	
22	0663212000	O-RING	1	
23	3315366000	VALVE	1	
24	0101414000	PIN	1	
25	0663211400	O-RING	1	
26	3315365800	PRESS.REL.VALVE	1	F
27	-	Pressure relief valve	1	
28	0663212141	O-RING	1	
29	0663210421	O-RING	1	
30	0661200401	BACK-UP RING	1	
31	0580001845	Nipple, complete	1	G
32	0664000004	SEAL RING	1	
33	-	NIPPLE	1	
34	0663210217	O-RING		
35	3361353486	Сар	2	
36	0544215300	GREASE NIPPLE	1	
37	3315369653	Restrictor, complete	1	Н

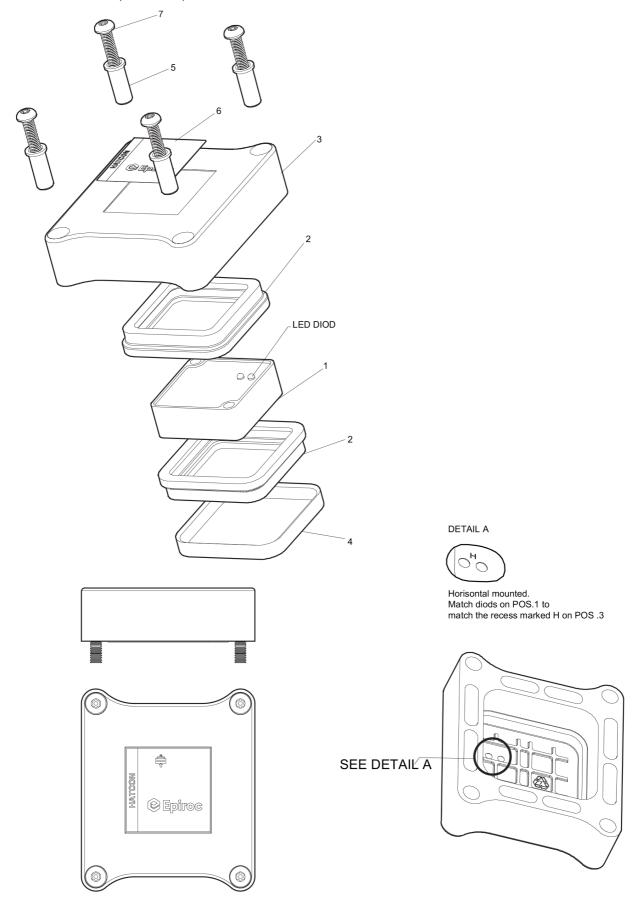
Item	Part No.	Name	Qty	L
38	0663210421	O-RING	1	
39	0663212141	O-RING	1	
40	-	Restrictor, standard, Ø7.5 mm, Ø0.30 in.	1	
41	3315336700	PLUG	1	
42	3315362820	Valve cover	1	
43	0663211491	O-ring, 47.29 x 2.62 mm Polyuretan, 1.86 x 0.10 in.	1	
44	0663990026	Seal ring, 51.3 x 54.3 x 3 mm, 2.02 x 2.14 x 0.12 in.	2	
45	3315312100	Control valve	1	
46	0665090014	SEAL RING	4	
47	0665909964	Wiper	1	
48	0665070147	Piston rod seal	1	
49	3315312000	Liner	1	
50	0663990032	Seal ring	9	
51	3315311900	Piston	1	
52	0665070148	Piston rod seal	1	
53	0663210417	O-ring, 145.72 x 2.62 mm , 5.7 x 0.10 in. (70 shore)	1	
54	3315312600	Back head	1	
55	0147155503	SCREW, HEX HEAD	8	
56	3315244881	CHECK VALVE	1	
57	3315280800	VALVE RUBBER	1	
58	-	CHECK VALVE	1	
59	3315307700	Base plate	1	
60	3315323890	Set of eight screws, complete	1	
61	-	Nut, M20	8	
62	-	Screw, M20 x 90 mm	8	
63	0211110467	Screw, M20 x 75 mm	2	

Comments for Page: Hydraulic breaker

(L)OCAL REMARKS

- A | For oversize bushings, see section "Bushing oversize, complete".
- B | VSTI G 1/4 ED
- C | VSTI G 3/8- ED
- D | Screw with extra high fatigue strength.
- E | VSTI R 1/8- ED
- F | CAS No. see chapter "Environmental Product Compliance REACH Declaration"
- G | There are two "Nipple, complete" on the machine.
- H | For more restrictors, see section "Restrictors, complete".

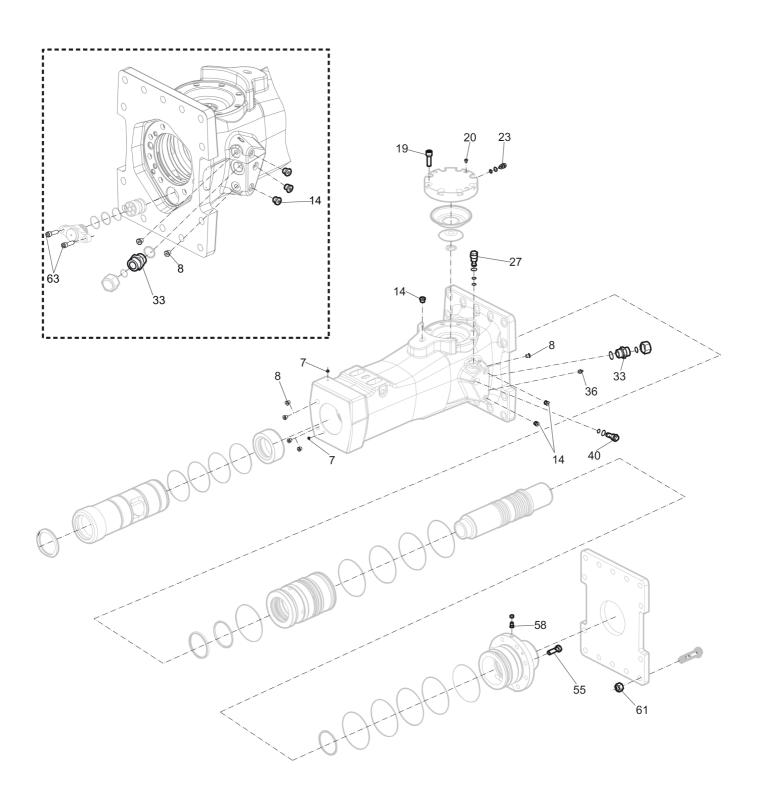
Mechanical HATCON (Horizontal)



Refer to the DocMine web page for most up-to-date information. The printed information might be outdated. Fri Feb 26 09:15:10 UTC 2021

Item	Part No.	Name	Qty	L
1		Tracking module HATCON	1	
2	3315439130	Damper HATCON	2	
3	3315439118	Housing type 4 HATCON	1	
4	3315439140	Lock ring HATCON	1	
5	3315439120	Sleeve HATCON	4	
6	3315439100	Product label HATCON	1	
7	3315442600	Screw HATCON	4	

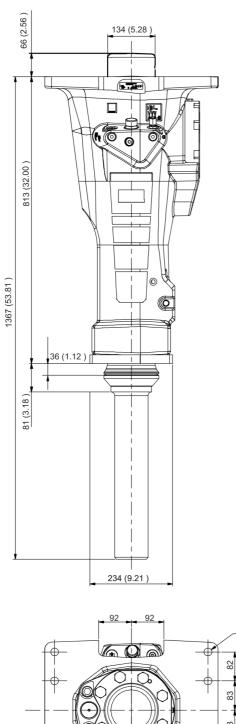
Mechanical Tightening torque

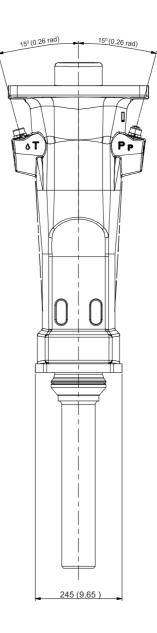


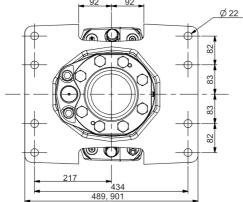
Item	Part No.	Name	Qty	L
8	-	Plug - 30 Nm, use LOCTITE® 243™	-	
14	-	Plug - 80 Nm, use LOCTITE® 243™	-	
19	-	Hexagon socket screw - 300 Nm, use Molykote®	-	
20	-	Plug - 20 Nm	-	
23	-	Charge valve - 27 Nm	-	
27	-	Pressure relief valve - 80 Nm	-	
33	-	Nipple - 210 Nm	-	
36	-	Grease nipple - 30 Nm	-	
40	-	Restrictor standard - 80 Nm	-	
55	-	Hexagon head screw - 315 Nm, use Molykote®	-	
58	-	Check valve - 30 Nm, use LOCTITE® 243™	-	
61	-	Nut - 400 Nm, use Molykote®	-	
63	-	Screw-615 Nm, use Molykote®	-	

DocMine

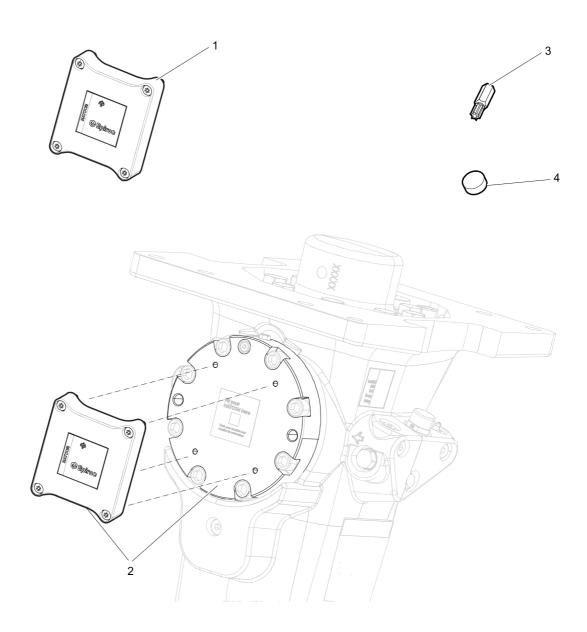
Mechanical Dimensions (mm)







Options/accessories Retrofit



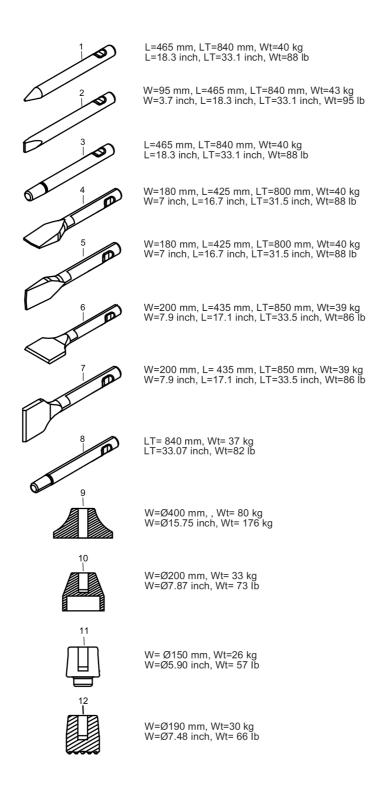
Item	Part No.	Name	Qty	L
1	3315442504	Retrofit kit	1	А
2	3315442515	Retrofit kit with accumulator	1	В
3	3315439105	Security bit HATCON	1	
4	3315439106	Magnet HATCON	1	

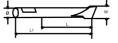
Comments for Page: Retrofit

A | Valid from BES124661

B | Valid before BES124660

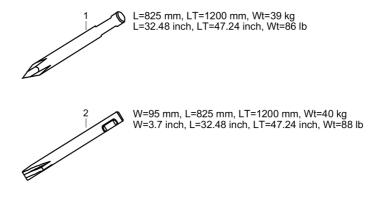
Options/accessories Working tools ClassicLine

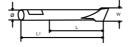




Item	Part No.	Name	Qty	L
1	3083317700	Moil point	1	
2	3083317800	Chisel (cross)	1	
3	3083318800	Blunt tool	1	
4	3083317900	Wide chisel	1	
5	3083340936	Wide chisel	1	
6	3083319801	Asphalt cutter (cross)	1	
7	3083319800	Asphalt cutter (parallel)		
8	3315370405	Shaft		
9	3315371200	Tamping pad (square)	1	
10	3315372000	Post driver pad (round)	1	
11	3315372600	Pile driver pad (round)	1	
12	3315373200	Bushing pad (round)	1	

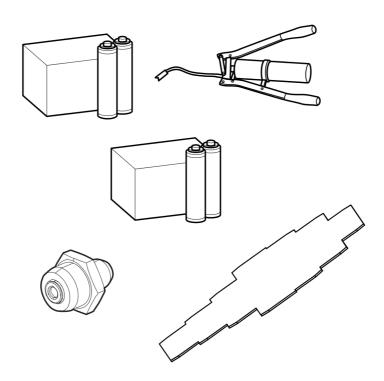
Options/accessories Working tools ProLine





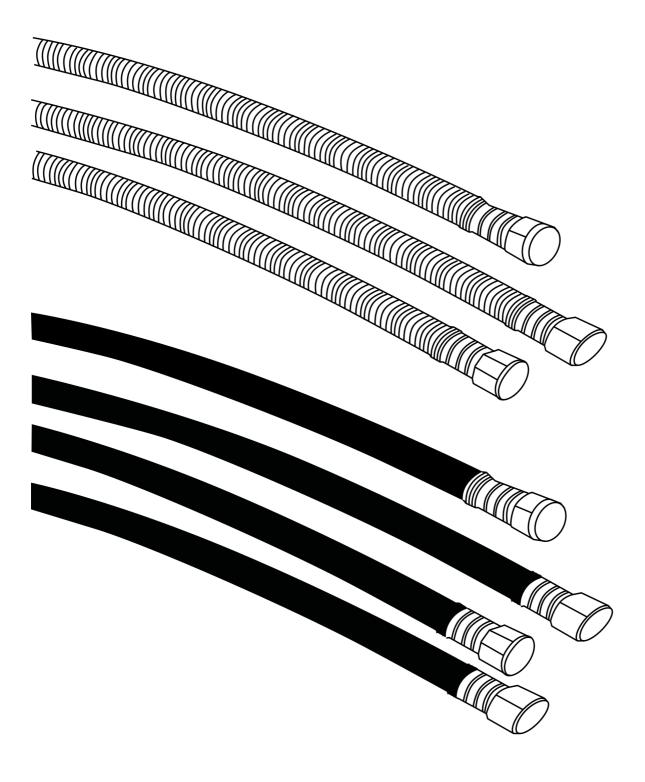
Item	Part No.	Name	Qty	L
1	3363120267	Moil point (X-profile)	1	
2	3363120268	Chisel (X-profile)	1	

Options/accessories Optional equipment



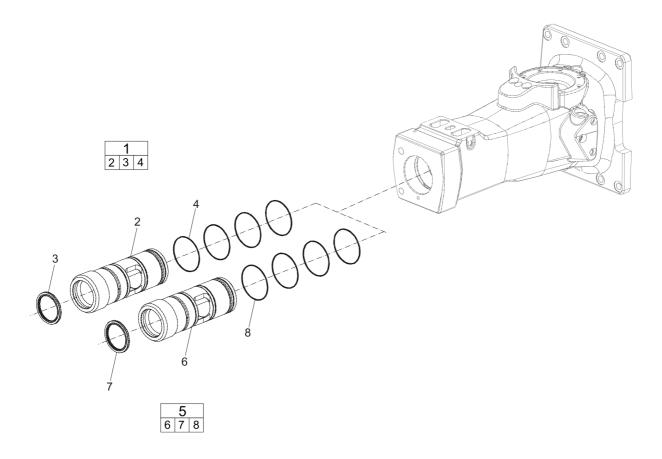
Item	Part No.	Name		L
-	3363067123	utomatic lubrication system		
-	0909107100	LUBRICAT.GUN	1	
-	3363122355	BIO Chisel paste cartridge for grease gun, 12 x 400 g (0.88 lbs)	1	
-	3363122357	O Chisel paste container (15 kg)		
-	3363122358	IO Chisel paste container (45 kg)		
-	3360920415	illing device for accumulator		
-	3363094459	lipple, for charging the accumulator		
-	3361329803	Filling hose for charging the accumulator		
-	3315353100	Bushing wear controller	1	

Options/accessories Hydraulic hoses



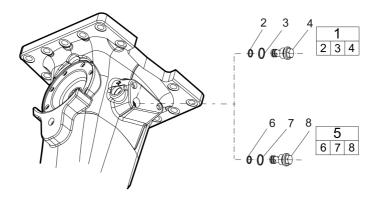
Item	Part No.	art No. Name		L
Not Shown	-	Heavy duty connection hoses	-	
-	3360995717	Hose, both ends 18 L(M26 x 1.5) length 1500 mm	2	
-	3362235159	Hose, both ends 18 L(M26 x 1.5) length 2000 mm	2	
-	3363083313	Hose, both ends 18 L(M26 x 1.5) length 2400 mm	2	
-	3363115426	Hose, both ends 18 L(M26x1.5) length 1750 mm	2	
Not Shown	-	Standard connection hoses	-	
-	3363491002	Hose, both ends 18 L(M26x1.5) length 1500 mm	2	
-	3363115423	Hose, both ends 18 L(M26x1.5) length 1750 mm	2	
-	3363115424	Hose, both ends 18 L(M26x1.5) length 2000 mm	2	
-	3363115425	Hose, both ends 18 L(M26x1.5) length 2400 mm	2	
-	3363098019	Additional fitting kit(needed to fit two hoses to the hydraulic breaker)	1	

Options/accessories Optional parts - Bushing oversize, complete



Item	Part No.	Name	Qty	L
1	3315312460	Bushing oversize, complete	1	
2		Bushing, Ø130.5 mm, Ø5.14 in.	1	
3	3315353600	Scraper ring	1	
4	0663210823	-ring, 119.5 x 3 mm, 4.70 x 0.12 in.		
5	3315312463	ushing oversize, complete		
6		Bushing, Ø132 mm, Ø5.20 in.	1	
7	3315353600	Scraper ring		
8	0663210823	O-ring, 119.5 x 3 mm, 4.70 x 0.12 in.	4	

Options/accessories Optional parts - Restrictor, complete



Item	Part No.	Name	Qty	L
1	3315369635	Restrictor, complete	1	
2	0663210421	O-RING	1	
3	0663212141	O-RING	1	
4	-	estrictor, Ø6.0 mm, Ø0.24 in.		
5	3315369645	Restrictor, complete	1	
6	0663210421	O-RING	1	
7	0663212141	O-RING	1	
8	-	Restrictor, Ø6.7 mm, Ø0.26 in.	1	

DocMine	SB 452 s/n BES043603
Annex Environmental Product Compliance - REACH Declaration	
NO EXPLODED VIEW	
AVAILABLE	
FOR THIS BOM	

Item Part No.		Name		L
26	-	Pressure relief valve, complete, Part No. 3315365800 - CAS No. 7439-92-1	-	

Comments for Page: Environmental Product Compliance - REACH Declaration

EU REACH Candidate List substances present in product listed above.

AUTORYZOWANY PARTNER:



Techbud Sp. z o.o. ul. Gorzowska 12 65-127 Zielona Góra

tel. +48 68 470 72 50 fax +48 68 470 72 51 www.techbud.eu techbud@techbud.eu

